# GTA Board of Directors December 6, 2018

#### **Our Strategic Vision**

 A transparent, integrated enterprise where technology decisions are made with the citizen in mind

#### **Our Mission**

 To provide technology leadership to the state of Georgia for sound IT enterprise management



# Georgia

# Agenda

- Welcome
- Approval of Minutes
- Executive Director's Report
  - Financial Update
  - Georgia Cyber Center
  - Division Reports:
    - Enterprise Governance and Planning
    - Operations
  - 2019 Board Meeting Schedule
- Closing and Adjournment

# **Executive Director's Report**

Calvin Rhodes
State CIO and GTA Executive Director



# **Awards and Recognition**





# Georgia Earns an A

The state of Georgia received a letter grade of A, the highest ranking possible, in the 2018 Digital States Survey.

#### In addition:

- First in the nation in the category of Adaptive Leadership
- Among the top five states in the category of Collaboration





# **Top Honors at NASCIO**



Georgia Gateway received a first-place NASCIO State IT Recognition Award in the category of Cross-boundary Collaboration and Partnerships.

# **Financial Update**

Joe Webb GTA Deputy Executive Director





## Financial Performance FY2019

	FY19 Budget	FY19 Variance	FY19 Projection
REVENUES:	<u> </u>		
State Appropriated Funds	\$0	\$0	\$0
GTA Administrative Fees	\$14,092,598	\$256,599	\$14,349,197
Infrastructure Revenue	\$123,804,931	\$5,938,161	\$129,743,092
MNS Revenue	\$67,766,590	(\$963,258)	\$66,803,332
Revenue from Sale of Data	\$41,000,000	\$1,326,091	\$42,326,091
Revenue from Retained Contracts	\$15,956,184	\$214,609	\$16,170,793
Total Operating Revenue:	\$262,620,303	\$6,772,202	\$269,392,505
Total Non-operating Pass-through Revenue	\$8,599,629	\$2,614,356	\$11,213,985
TOTAL REVENUE:	\$271,219,932	\$9,386,558	\$280,606,490
EXPENSES:			
Personnel	\$25,454,799	(\$1,836,130)	\$23,618,669
Regular Operating Expense	\$2,039,569	(\$269,557)	\$1,770,012
IT Supplies & Software Expense	\$21,757,585	(\$9,135,472)	\$12,622,113
Rent	\$2,047,015	\$3,171	\$2,050,186
Telecommunications	\$8,163,797	(\$2,555,898)	\$5,607,899
Contracts	\$194,610,368	\$15,712,596	\$210,322,964
Transfers	\$3,045,000	\$66,292	\$3,111,292
Other Financing	\$462,488	\$0	\$462,488
Total Operating Expenses:	\$257,580,621	\$1,985,002	\$259,565,623
<u> </u>			
Total Non-Operating Pass-through Expenses	\$8,599,629	\$2,614,356	\$11,213,985
TOTAL EXPENSES:	\$266,180,250	\$4,599,358	\$270,779,608
=	<del>\$200,100,200</del>	<del>Ψ-1,000,000</del>	<del>\$270,773,000</del>
Budget Basis Surplus/ (Deficit)	\$5,039,682	\$4,787,200	\$9,826,882
Non-Budgeted Transfers (Federal Payback - 4 of 8)	\$3,030,358	\$0	\$3,030,358
Net Income/(Loss)	\$2,009,324	\$4,787,200	\$6,796,524

181



# Financial Performance FY2019 Non-Operating Pass-Through

Non-operating Pass-through Revenue			
CJEP E-Filing	\$1,371,691	\$0	\$1,371,691
Georgia Cyber Center Bldg 1	\$2,070,744	\$0	\$2,070,744
Georgia Cyber Center Bldg 2	\$3,093,595	\$0	\$3,093,595
Georgia Cyber Center - Parking Deck	\$2,063,599	\$0	\$2,063,599
Georgia Cyber Center - Build Out - Rental	\$0	\$160,221	\$160,221
Georgia Cyber Center - Build Out - Bond	\$0	\$1,238,176	\$1,238,176
Georgia Cyber Center - 12th Street Extension	\$0	\$620,000	\$620,000
Georgia Cyber Center - Operating Costs	\$0	\$595,959	\$595,959
Total Non-operating Pass-through Revenue	\$8,599,629	\$2,614,356	\$11,213,985
Non-Operating Pass-through Expenses			
CJEP E-Filing	\$1,371,691	\$0	\$1,371,691
Georgia Cyber Center Bldg 1	\$2,070,744	\$0	\$2,070,744
Georgia Cyber Center Bldg 2	\$3,093,595	\$0	\$3,093,595
Georgia Cyber Center - Parking Deck	\$2,063,599	\$0	\$2,063,599
Georgia Cyber Center - Build Out - Rental	\$0	\$160,221	\$160,221
Georgia Cyber Center - Build Out - Bond	\$0	\$1,238,176	\$1,238,176
Georgia Cyber Center - 12th Street Extension	\$0	\$620,000	\$620,000
Georgia Cyber Center - Operating Costs	\$0	\$595,959	\$595,959
Total Non-Operating Pass-through Expenses	\$8,599,629	\$2,614,356	\$11,213,985



### **Financial Performance**

#### State revenue growth remains strong

FY19 state revenues 8.8% higher than the prior fiscal year

#### Data Sales revenues continue moderate growth and stability

FY19 revenues 3.23% higher than projected

#### Continued focus on invoice collections

FY19 Accounts Receivable turnover as of October: 35.4 days

# **Georgia Cyber Center**

Calvin Rhodes

Eric Toler
Executive Director, Georgia Cyber Center





#### GEORGIA CYBER CENTER



Grand opening set for January 10, 2019



## **Shaffer MacCartney Building**





# **Cybersecurity Training**

#### C)ISSO training held in November

 More than 20 agency information security managers/officers participated in the Certified Information Systems Security Officer training and exam

#### **Upcoming courses**

- Cisco CCNA Cyber Ops Training
- C)ISSO Training
- Introduction to Linux I

#### **Cybersecurity Workforce Academy**

 Cybersecurity awareness, training, and education for information security officers in Georgia state agencies and local governments; FY 2019 courses under way

# Division Report: Enterprise Governance and Planning

Michael Curtis
Director of IT Strategy and Planning





## **Policy for Consideration**

### **Digital Compliance Policy**

#### Purpose

 To implement best practices in digital design/development in order to create a modern digital presence that will meet the state's current and future requirements



# Criminal Justice E-filing Project Update

- E-filing exchange pilot projects launched:
  - Dawson County on November 6
  - Forsyth County on November 27
- Project demonstrations presented:
  - House Appropriations Public Safety Subcommittee, October 16
  - CJEP Executive Governance Council, October 31
- All five primary exchanges to be completed by January 31
- All six secondary exchanges to be completed by April 1
- Phase 2 enterprise rollout (20 counties) to start May 1
- \$1.4 million requested for FY20 budget for CJEP support costs





**GTA Board Meeting** 

*December 6, 2018* 



## **Georgia Broadband Initiative**

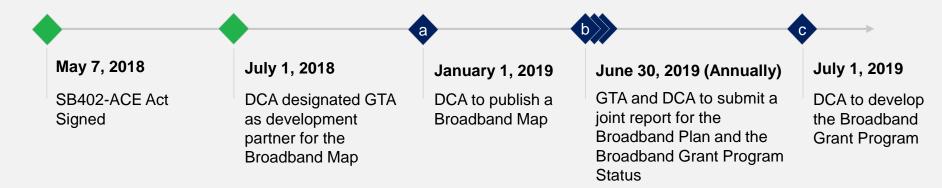
#### GEORGIA BROADBAND IMPLEMENTATION OBJECTIVE

 Provide for planning, incentives, and deployment of broadband services to unserved areas throughout the state

#### **BACKGROUND**

- Rural study committees 2017
- Legislative Session 2018
- SB402-ACE Act to promote rural broadband

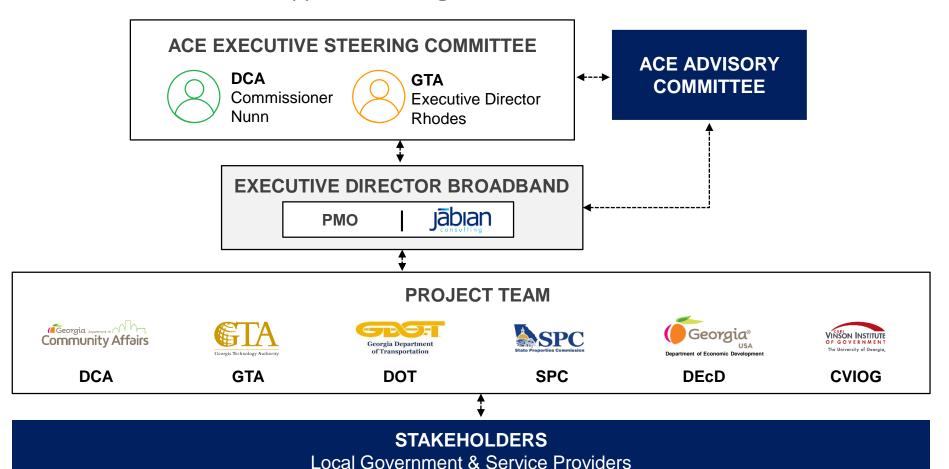
#### **ACE ACT LEGISLATIVE DEADLINES**





# **Project Governance**

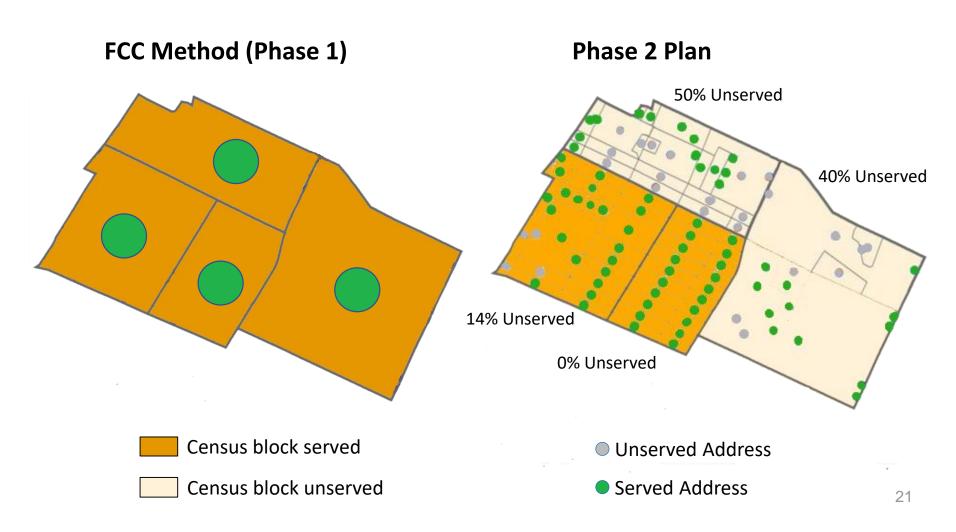
One project team comprised of five State agencies with inputs from advisory committee to drive and support the Georgia Broadband Initiative.





# **Understanding Served / Unserved**

A higher degree of detail is needed to clearly understand the served and unserved addresses in the State of Georgia.





## **ACE Phase 2 Mapping**

DCA: Identify and designate unserved census blocks in 159 Counties:

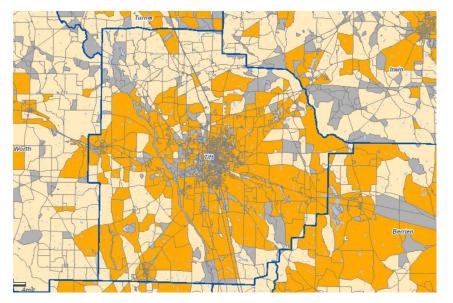
- Develop Master Address File (MAF) by county and send to providers
- Broadband availability from 44 providers by location address

# unserved locations by census block (provider feedback)

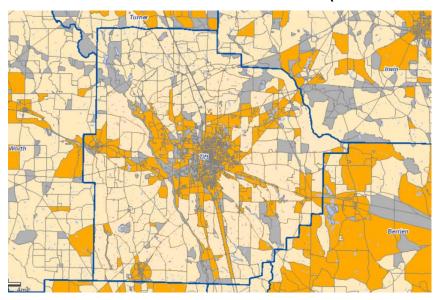
= % unserved

# locations by census block (MAF)

**Phase 1: FCC Results** 



Phase 2: ACE Enhanced Results: (not real data)





# **Projects List**

The Georgia Broadband Initiative is organized into 13 projects driven by agency owners

	August – December, 2018	January – July, 2019	
1	ACE Project Management and Governance		
2	Broadband Plan	Broadband Plan	
3	Broadband Report: Stakeholder and Executive Communications		
4	Broadband Grant Program Development		
5	Comprehensive Planning		
6	Broadband Model Ordinances		
7	Broadband Ready Communities		
8	Broadband Ready Community Sites		
9	Mapping - Phase 1	Mapping - Phase 2	
10	Technical Support and Assistance- State agencies		
11		Grant Applicant Coordination	
12	State Asset Analysis		
13	State Right of Way	23	



# **Key Accomplishments**

#### Mapping Phase 1 and Phase 2

- Developed ACE mapping strategy and plan with 44 providers
- Piloting ACE mapping Oct-Dec, 2018; 3 counties with 8 providers

#### Formed Advisory Committee & Working Groups

Engaging feedback and input across a variety of topics and issues

#### Grant Program

- Comprehensive Plan rules developed and approved
- Broadband Ready Communities & Broadband Ready Community Sites designations approved
- Model Ordinances Working Group delivering on 7 elements by end of 2018
- Grant working group in process Interacting with other state programs

#### Project Outreach

 ACE Act overview and opportunity shared with stakeholders around the state at over a dozen meetings, conferences, and industry events



# Questions



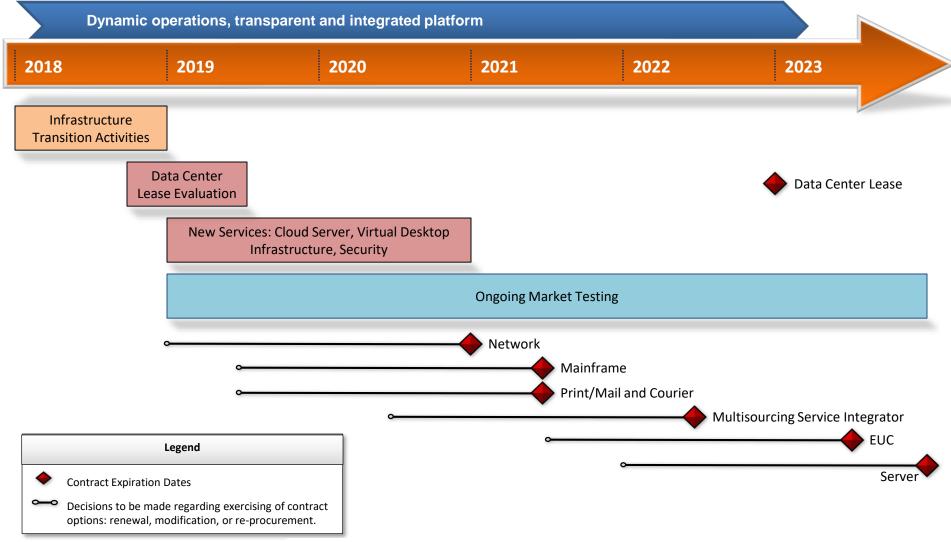
# Division Report: Operations

Dean Johnson
GTA Chief Operating Officer





### **GETS Shared Services Delivery Platform Timeline**





# **Recent GETS Platform Updates**

#### **Server Services**

 Activities to transition to Unisys under way; service commencement set for January 1, 2019.

#### **Managed Security Services**

- Posted Notice of Award to Atos on November 19, 2018.
- Service commencement planned for July 1, 2019.
- Enhanced security services to include:
  - Centralized security operations center
  - Governance, risk management and compliance capability
  - Security incident and event management function



# Making the most of GETS procurements

Providers qualified through GETS services re-procurements now offer services to an expanded circle of state agencies and entities via the GETS Ready program.

Providers make these services available via convenience contracts, easing the procurement burden on customers.

- ✓ Atos
- ✓ IBM
- ✓ NTT DATA
- ✓ Unisys
- ✓ Xerox

# **2019 GTA Board Meeting Dates**

Thursday, March 14, 2019
Thursday, June 13, 2019
Thursday, September 5, 2019
Thursday, December 12, 2019

Meetings will take place from 10:00 a.m. until 12:00 p.m. in the board room on the seventh floor of 47 Trinity Avenue.

