# GTA Board of Directors June 1, 2017

#### **Our Strategic Vision**

 A transparent, integrated enterprise where technology decisions are made with the citizen in mind

#### **Our Mission**

 To provide technology leadership to the state of Georgia for sound IT enterprise management



## Agenda

- Welcome
- Introduction and Swearing-In of Leanne West
- Approval of Minutes
- Executive Director's Report
  - Financial Update and FY2018 Budget
  - Georgia Cyber Innovation and Training Center
  - Legislative Update
  - Division Reports:
    - Enterprise Governance and Planning
    - Operations
    - Portal
- Closing and Adjournment

Georgia



## **GTA Board of Directors Official Oath**

I, Leanne West, do solemnly swear that I will truly and faithfully perform the duties lawfully required of me as a member of the Georgia Technology Authority Board of Directors according to the best of my ability and understanding.

I do further solemnly swear (or affirm) that I am not the holder of any unaccounted for public money due this State, or any political subdivision or authority thereof; that I am not the holder of any office of trust under the Government of the United States, nor other state, or any foreign state which I am prohibited from holding by the laws of the State of Georgia; and that I am otherwise qualified to hold said office, according to the Constitution of the United States and laws of Georgia, and that I will support the Constitution of the United States and of this State.

So help me God.



#### **Board Business Action Items**

- Approval of Minutes
- Adoption of FY2018 GTA Budget

# **Executive Director's Report**

Calvin Rhodes State CIO and GTA Executive Director



# **Financial Update**

#### Joe Webb GTA Deputy Executive Director



### **Financial Performance FY2017**



	FY17	FY17	FY17
_	Budget	Variance	Projection
REVENUES:			
State Appropriated Funds	\$0	\$0	\$0
GTA Administrative Fees	\$15,450,127	(\$194,573)	\$15,255,554
Infrastructure Revenue	\$143,084,013	(\$5,746,856)	\$137,337,157
MNS Revenue	\$60,329,934	(\$690,194)	\$59,639,740
Revenue from Sale of Data	\$36,600,000	\$4,707,317	\$41,307,317
Revenue from Retained Services	\$10,238,201	\$1,101,317	\$11,339,518
Non-Operating Pass-through revenue			
CJEP E-Filing	\$0	\$920,517	\$920,517
Cyber Security Innovation & Training Center	\$0	\$5,293,572	\$5,293,572
TOTAL REVENUES:	\$265,702,275	\$5,391,099	\$271,093,374
EXPENSES:			
Operating Expenses			
Personnel	\$24,081,898	(\$1,253,401)	\$22,828,497
Regular Operating Expense	\$1,706,668	(\$1,255,401) (\$881,868)	\$22,828,497
IT Supplies & Software Expense	\$13,636,709	\$3,514,487	\$17,151,196
Rent	\$1,860,025	(\$157,554)	\$1,702,471
Telecommunications	\$5,678,436	(\$236,672)	\$5,441,764
Contracts	\$216,105,215	(\$10,614,596)	\$205,490,619
Transfers	\$2,600,000	\$45,077	\$2,645,077
Other Financing	\$342,000	\$489	\$342,489
TOTAL Operating EXPENSES:	\$266,010,951	(\$9,584,038)	\$256,426,913
-	(1000 000)		
Operating Budget Basis Surplus/ (Deficit) =	(\$308,676)	\$8,761,048	\$8,452,372
Non-Operating Pass-through expense			
CJEP E-Filing	\$0	\$920,517	\$920,517
Cyber Security Innovation & Training Center	\$0	\$5,293,572	\$5,293,572
Total Non-Operating Pass-through expense =	\$0	\$6,214,089	\$6,214,089
	(\$308,676)	\$8,761,048	\$8,452,372
	\$2,020,258	é o	\$2,020,259
Non-Budgeted Transfers (Federal payback - 2 of { 	\$3,030,358	\$0	\$3,030,358
Net Income/(Loss)	(\$3,339,034)	\$8,761,048	\$5,422,014

### **Financial Performance**

#### State revenue growth remains strong

• FY17 state revenues 4.1% higher than the prior fiscal year

#### Data Sales revenues continue moderate growth and stability

• FY17 revenues 12.86% higher than projected

#### **Continued focus on invoice collections**

• FY17 Accounts Receivable turnover as of April: 39.1 days

Georg

# FY2018 Budget

	FY17	FY18	
	Budget	Budget	Difference
REVENUES:			
State Appropriated Funds	0	0	C
GTA Administrative Fees	15,450,127	16,566,239	1,116,112
Infrastructure Revenues	143,084,013	142,093,724	(990,289
MNS Revenues	60,329,934	64,585,449	4,255,515
Revenues from Sales of Data	36,600,000	38,160,000	1,560,000
Revenue from Retained Services	10,238,201	14,372,413	
	265,702,275	275,777,825	10,075,550
Non-Operating Pass-Through Revenue			0
Revenues from CJEP e-filing	0	2,779,483	2,779,483
Revenues from Cyber Innovation Training Center	0	57,706,428	57,706,428
Cyber Security Innovation & Training Center Parking Deck	0	11,500,000	11,500,000
Total non-operating pass-through revenue	0	71,985,911	71,985,911
rotal non operating pass through revenue		11,000,011	,
TOTAL REVENUES:	265,702,275	347,763,736	82,061,461
EXPENSES:			
Operating Expenses			
Personal Services	24,081,898	24,736,315	654,417
Regular Operating Expenses	1,706,668	2,069,906	363,238
IT Supplies & Software Expense	13,636,709	18,601,279	4,964,570
Rent	1,860,025	2,029,991	169,966
Telecommunications	5,678,436	5,780,788	102,352
Contracts	216,105,215	213,161,769	(2,943,446
Transfers	2,600,000	3,045,000	445,000
Other Financing	342,000	150,000	(192,000
Total Operating Expenses:	266,010,951	269,575,048	3,564,097
Non-Operating pass-through expenses			
CJCC e-filing		2,779,483	2,779,483
Cyber Security Innovation & Training		57,706,428	57,706,428
Cyber Security Innovation & Training Center Parking Deck		11,500,000	11,500,000
Total Non-Operating pass-through expenses	0	71,985,911	71,985,911
Budget Basis Surplus/ (Deficit)	(308,676)	6,202,777	6,511,453
Non-Budgeted Transfers (Federa payback - 3 of 8)	3,030,358	3,030,358	C
Net Income/(Loss)	(3,339,034)	3,172,419	6,511,453

60% Fringe Rate: FICA – 7.65% Retirement – 22.23% Health Ins – 30.45%

Georgia

# Georgia Cyber Innovation and Training Center





You are cordially invited to attend the Groundbreaking Ceremony for the Georgia Cyber Innovation and Training Center Monday, June 19, 2017 10:00 a.m. One 11<sup>th</sup> Street Augusta, Georgía



### Georgia Cyber Innovation and Training Center

- Governor Deal's Vision
- Facility Update
- Economic Development
- Law Enforcement
- Professional Development
- Education and Workforce Development



## **Cyber Innovation and Training Center** Facility Update

- 150,000-160,000 sq. ft. facility to be built in Augusta
- Acquired 17-acre tract from University System of Georgia
  - One-third for facility; will transfer remainder back to USG after construction
- GTA overseeing construction:
  - Jones Lang LaSalle (JLL) project manager
  - M. Arthur Gensler Jr. and Associates architect
  - $\circ$  New South Construction general contractor
- Groundbreaking ceremony on June 19, 2017
- Opening set for July 10, 2018









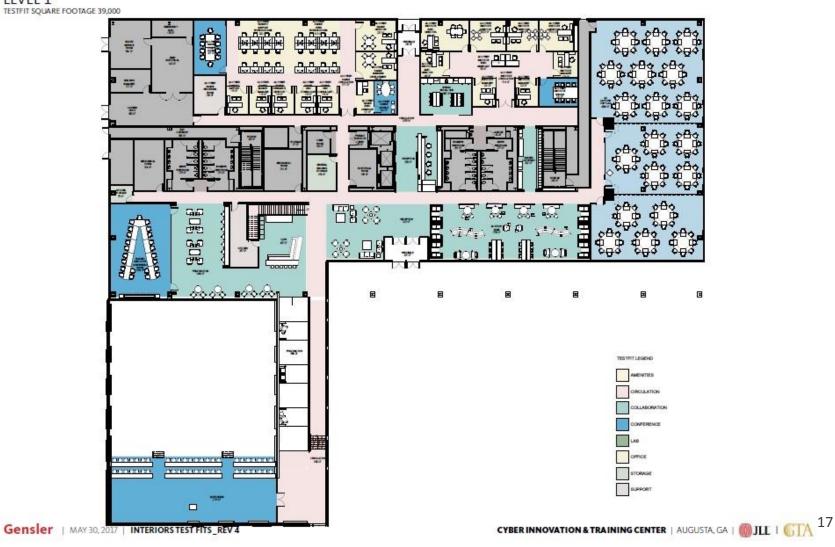




16



LEVEL 1





## Cyber Innovation and Training Center Economic Development



### Cyber Innovation and Training Center Law Enforcement



## Cyber Innovation and Training Center Professional Development



### Georgia Cybersecurity Workforce Academy

#### Year-long Course Curriculum

- Introduction and Basic Cybersecurity
- Information Security Officer in the Public Sector
- Building an Information Security Program in the Public Sector
- Cybersecurity Strategic Planning
- Cybersecurity Policy Management
- Cybersecurity Incident Management
- IT and Information Security Risk Management
- Security Awareness, Training, Education, and Professional Development
- Cybersecurity Maturity
- Continuity of Operations Planning / Cyber Resilience
- IT and Cybersecurity Leadership
- Cybersecurity Capstone Project



## Georgia Cybersecurity Workforce Academy

#### **Plan for Growth**

**2016 – 2017** Georgia state agency ISOs and cybersecurity practitioners

**2017 – 2018** Georgia city and county government ISOs and cybersecurity practitioners

# **2018 – 2020** Expand curriculum to include cyber protection team, civilian cyber corps, cyber incident management, cyber business continuity and disaster recovery, cyber forensics, cyber leadership academy

#### 2020 and beyond

National Initiative for Cyber Education (NICE) roles, 16-state Southern Region Education Board (SREB)



## **Cyber Innovation and Training Center Education and Workforce Development**

## Major General Joe Jarrard Adjutant General, Georgia Department of Defense

Calvin Rhodes State CIO and GTA Executive Director



# **Legislative Update**

Jeff McCord GTA Director of Intergovernmental Relations



# Division Report: Enterprise Governance and Planning

Michael Curtis Director of IT Planning and Strategy





## **Georgia Enterprise IT Strategic Plan 2025**

Collaborated with technology leaders in state agencies, other states, and the private sector to identify the state's current long-term IT concerns:

- Ensuring cybersecurity
- Managing data to support state decision makers
- Taking advantage of proven technologies to improve interactions between government and constituents
- Evolving the portfolio of shared technology services to ensure access to the best services at competitive prices
- Partnering with the private sector to bring the latest innovative technologies to bear on the state's business problems

#### Report available at gta.georgia.gov/it-strategic-plan-2025

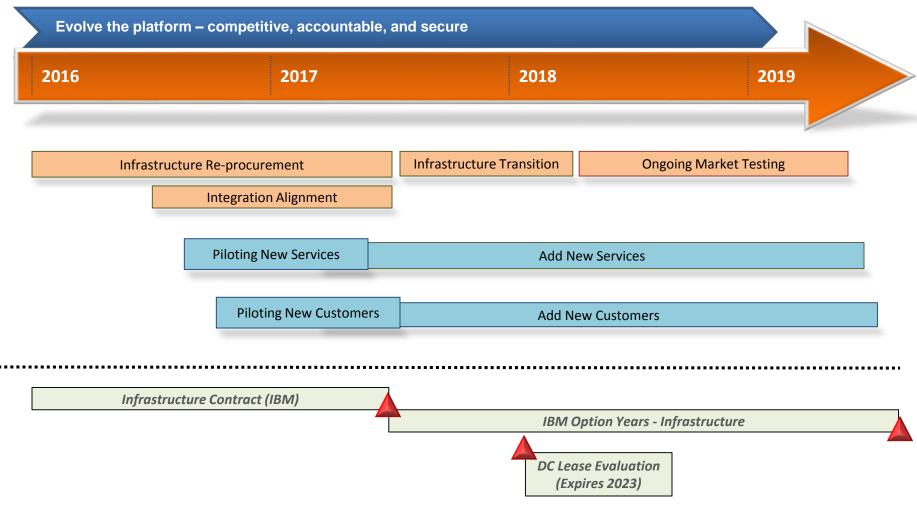
Division Report: Operations

Dean Johnson GTA Chief Operating Officer





#### **GETS Shared Services Delivery Platform Timeline**



## **GETS Platform Milestones**



#### **Infrastructure Services Re-procurement**

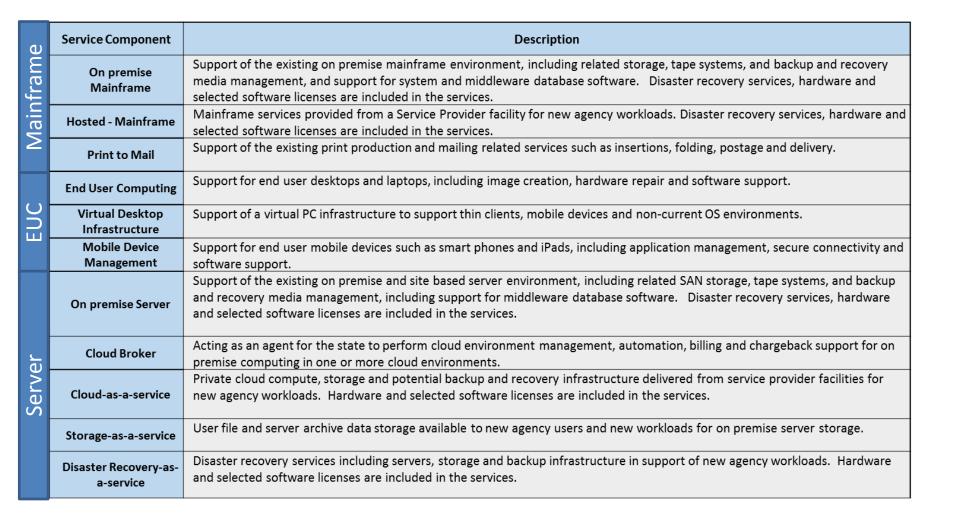
- Re-procurement of services provided under an existing contract set to expire on June 30, 2017; renewal option exercised through February 2018
- Transition planning under way with incumbent providers
- Request for Proposals (RFP) divided into three segments:
  - Mainframe/Print-to-Mail

Working toward final agreement with selected provider for Mainframe

- End User Computing (EUC) Entered into solution finalization sessions with down-selected providers
- Server

Have begun due diligence with down-selected providers

## **A Summary of Service Areas**



Georgia



### Malware Attacks Call for Strong GETS Defense

Sound practices and prompt action by GETS team help counter ransomware attacks such as WannaCry:

- Anti-virus updates
- Server patches implemented weeks before recent attack
- Patches for work station environment made available in March
- Additional patches deployed as needed

# Division Report: Portal

Large IT Project Update

Steve Nichols Chief Technology Officer



#### **Georgia Gateway**

- Integrated eligibility system for several government services programs
- Successful Henry County pilot launched in February
- Statewide rollout in two waves over summer and fall
- GTA provides middleware support
- \$302 million spend

Georgia

# **GTA Board of Directors**

Next Meeting: September 7, 2017

